



Viking 7' Wide Travel Trailers



Standard radial tires. (Deluxe Package shown with upgraded aluminum wheels)



Four standard heavy duty stabilizing jacks



Norco NXG chassis featuring E-Coat technology



13,500 BTU air conditioner



Standard power awning





Deluxe Package shown



3 Cu. ft. 2-way refrigerator and microwave



Congoleum residential grade Diamondflor with 100% adhesion combines beauty and durability



Screwed lumbercore cabinetry with hardwood mortise and tenon doors



Monitor panel



USB Charging port



Jensen AM/FM/Bluetooth stereo with app control includes Interior/Exterior speakers



For the budget minded camper, the Viking Saga offers unequalled affordability without compromising traditional Viking quality and looks.



Saga 17SBH bath with roomy tub and foot flush toilet

17 SBH



Saga 17SBH kitchen with 3 cu. ft. 110V refrigerator and loads of storage



Designed for the 5000# tow class the Viking 7'6" wide series is the perfect combination of features, quality and towability.

21FQ Kitchen







Viking 7'6" Wide Tandem Axle Travel Trailers



Tandem axles enhance stability



Double 20 lb. LP tanks



Deep double bowl Stonecast sink with high neck faucet



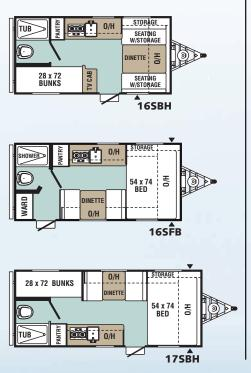
3 Burner range with Piezo ignitor

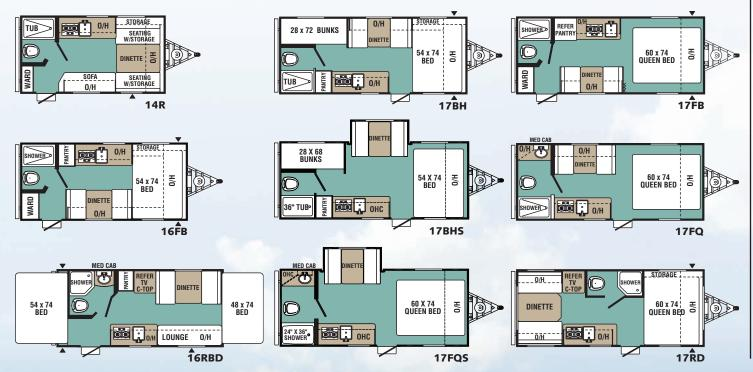


20,000 BTU Ducted furnace

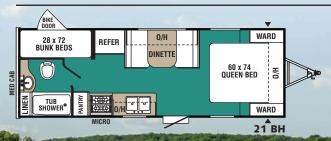
VIKING 7' WIDE SAGA SERIES

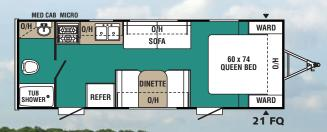
VIKING 7' WIDE TRAVEL TRAILERS





VIKING 7'6" WIDE TANDEM AXLE TRAVEL TRAILERS







Saga Series

Travel Trailers

Tandem Axle Travel Trailers



Standard Features

| | Single Axle | Tandem Axle | Viking |
|--|----------------|----------------|--------|
| CHASSIS | Viking | Viking | Saga |
| Norco NXG Chassis | | | |
| Single Dexter® E-Z Lube® Axle | | | |
| Dual Dexter® E-Z Lube® Axle | | | |
| Electric Brakes | | | |
| Radial Tires | | | |
| Spare Tire and Carrier | | | |
| Scissor Style Jacks with Pads (4) | | | |
| Scissor Style Jacks with Pads (2) | | | |
| Heavy Duty Tongue Jack | | | |
| Safety Chains | | | |
| Single 20# LP Tank | | | |
| Dual 20# LP Tanks | | | |
| EXTERIOR | | | |
| Diamond Plate Front and Rear Wall Protection | | | |
| Heavy Duty .030/.024 Mesa Exterior | | | |
| Aerodynamic Front Profile | | | |
| Tinted Safety Glass Windows | | | |
| Front Rockguard Window | | | |
| Radiused Entry and Baggage Doors | | | |
| Power Awning | | | |
| Exterior Speakers | | | |
| Grab Handle | | | |
| Alpha Superflex Roofing | | | |
| Walk On Roof | | | |
| Bathroom Skylight | | | |
| Power Bath Vent | | | |
| Manual Bath Vent | | | |

| | Single Axle Viking | Tandem Axle Viking | Viking Saga |
|---|--------------------------|--------------------------|----------------|
| Onmidirectional TV Antenna | | | |
| Cable/Satellite Hook-up | | | |
| Zamp Solar Port | | | |
| 120 Volt GFI Exterior Recept | | | |
| Amber Patio Light | | | |
| Oversized Fresh Water Tank | | | |
| Oversized Gray Water Tank | | | |
| Oversized Black Water Tank | | | |
| INTERIOR | | | |
| 100% Adhesion Residential Grade Linoleum | | | |
| Walnut Cabinetry | | | |
| Mortise and Tenon Residential Cabinet Doors | | | |
| Screwed Lumbercore Cabinet Fronts | | | |
| Residential Laminated Countertops | | | |
| Ultra Comfort 4" High Density Cushions | | | |
| 12 Volt LED Interior Lights | | | |
| Stone Cast Sink | | | |
| High Neck Kitchen Faucet | | | |
| 2 Burner High Output Range | | | |
| 3 Burner High Output Range | | | |
| Powered Range Vent | | | |
| Microwave | | | |
| 13,500 BTU Roof Air Conditioner | | | |
| 5,000 BTU Air Conditioner | | | |
| 20,000 BTU Furnace | | | |
| 12 Volt On Demand Water Pump | | | |
| 6 Gal. Gas Water Heater | | | |

| | Single Axle | Tandem Axle | Viking |
|---|--------------------------|--------------------------|----------------|
| | Viking | Viking | Saga |
| 6 Gal. DSI Gas Water Heater | | | |
| 3 Cu. Ft. Two Way Dometic Refrigerator | | | |
| 6 Cu. Ft. Two Way Dometic Refrigerator | | | |
| 3 Cu. Ft. 110 Volt Refrigerator | | | |
| Jensen AM/FM Bluetooth Stereo with App Control | | | |
| Monitor Panel | | | |
| Mini Blinds | | | |
| 120 Volt Interior Outlets | | | |
| Interior Light Switches | | | |
| Popular Options | Single Axle Viking | Tandem Axle Viking | Viking Saga |
| Deluxe Package: | | | |
| – Aluminum Wheels | | | |
| – Lend A Hand Assist Handle | | | |
| – Exterior Shower | | | |
| – Pleated Night Shades | | | |
| – Tub Surround | | | |
| – Bath Door Mirror | | | |
| 40 Watt Zamp Portable Solar Panel | | | |
| 80 Watt Zamp Portable Solar Panel | | | |
| Bed End Fan Light (16RBD Only) | | | |
| 2nd Bed End Fan Light (16RBD Only) | | | |
| "Jack It" Bike Rack | | | |
| Toylok Cargo Security System | | | |
| Spare Tire and Carrier | | | |

Viking Specifications

| Viking Specifications | | | | | | | | | | | | | | | | |
|--|-----------|------------|-----------|-----------|------------------------|-----------|-----------|-----------|-----------|-----------|-----------|-----------|-----------------------------|-----------|-----------|--|
| Model | V | IKING SAGA | S | | VIKING TRAVEL TRAILERS | | | | | | | | TANDEM AXLE TRAVEL TRAILERS | | | |
| | 16SBH | 16SFB | 17SBH | 14R | 16FB | 16RBD | 17BH | 17BHS | 17FQ | 17FQS | 17RD | 17FB | 21BH | 21FQ | 21RD | |
| Hitch Weight: | 319 Lbs. | 360 Lbs. | 376 Lbs. | 347 Lbs. | 318 Lbs. | 312 Lbs. | 365 Lbs. | 410 Lbs. | 320 Lbs. | 370 Lbs. | 424 Lbs. | 337 Lbs. | 479 Lbs. | 414 Lbs. | 542 Lbs. | |
| U.V.W.: | 2306 Lbs. | 2442 Lbs. | 2694 Lbs. | 2509 Lbs. | 2777 Lbs. | 2806 Lbs. | 2869 Lbs. | 3217 Lbs. | 2886 Lbs. | 3277 Lbs. | 2847 Lbs. | 2920 Lbs. | 4069 Lbs. | 4074 Lbs. | 3855 Lbs. | |
| GVWR: | 3634 Lbs. | 3675 Lbs. | 3716 Lbs. | 3662 Lbs. | 3538 Lbs. | 3627 Lbs. | 3626 Lbs. | 3725 Lbs. | 3635 Lbs. | 3685 Lbs. | 3739 Lbs. | 3652 Lbs. | 7109 Lbs. | 7044 Lbs. | 7172 Lbs. | |
| Cargo Capacity: | 1328 Lbs. | 1233 Lbs. | 1022 Lbs. | 1153 Lbs. | 1018 Lbs. | 821 Lbs. | 791 Lbs. | 508 Lbs. | 749 Lbs. | 408 Lbs. | 818 Lbs. | 732 Lbs. | 3057 Lbs. | 2970 Lbs. | 3317 Lbs. | |
| Exterior length (add 10 1/4" for Spare): | 17'-5" | 18'-4" | 21'-4" | 16'-4" | 18'-4" | 18'-4" | 21'-4" | 21'-4" | 21'-4" | 21'-4" | 21'-4" | 21'-4" | 25'6" | 25'6" | 25'6" | |
| Exterior Width: | 88" | 88" | 88" | 88" | 88" | 88" | 88" | 88" | 88" | 88" | 88" | 88" | 96" | 96" | 96" | |
| Exterior Height w/ A/C: | 9'8" | 9'8" | 9'8" | 9'8" | 9'8" | 9'8" | 9'8" | 9'8" | 9'8" | 9'8" | 9'8" | 9'8" | 9'10" | 9'10" | 9'10" | |
| Interior Height: | 76" | 76" | 76" | 76" | 76" | 76" | 76" | 76" | 76" | 76" | 76" | 76" | 76" | 76" | 76" | |
| Fresh Water Capacity: (Incl. W/H) | 33 Gal. | 33 Gal. | 33 Gal. | 33 Gal. | 33 Gal. | 33 Gal. | 33 Gal. | 33 Gal. | 33 Gal. | 33 Gal. | 33 Gal. | 33 Gal. | 40 Gal. | 40 Gal. | 40 Gal. | |
| Grey Water Capacity: | 25 Gal. | 25 Gal. | 25 Gal. | 25 Gal. | 25 Gal. | 25 Gal. | 25 Gal. | 25 Gal. | 25 Gal. | 25 Gal. | 25 Gal. | 25 Gal. | 31 Gal. | 31 Gal. | 31 Gal. | |
| Black Water Capacity: | 25 Gal. | 25 Gal. | 25 Gal. | 25 Gal. | 25 Gal. | 25 Gal. | 25 Gal. | 25 Gal. | 25 Gal. | 25 Gal. | 25 Gal. | 25 Gal. | 31Gal. | 31Gal. | 31Gal. | |
| Tire Size (Radial): | 14" | 14" | 14" | 14" | 14" | 14" | 14" | 14" | 14" | 14" | 14" | 14" | 14" | 14" | 14" | |
| Coupler Size: | 2 5/16" | 2 5/16" | 2 5/16" | 2 5/16" | 2 5/16" | 2 5/16" | 2 5/16" | 2 5/16" | 2 5/16" | 2 5/16" | 2 5/16" | 2 5/16" | 2 5/16" | 2 5/16" | 2 5/16" | |

The Viking Deluxe Package

Available on most Viking models (not available on Saga)













Aluminum wheels

Lend-a-hand assist handle

Pleated nightshades

ABS tub surround

Bath door mirror

Exterior shower



Interactive Mobile Manuals

Download our Forest River mobile app or visit our dynamic online manual to enhance your ownership experience. These interactive options provide incredible ease and insight into use, maintenance and enjoyment of your Forest River product. Ranging from "How-To"

videos, pictures and illustrations of various components, systems and features, to fully searchable content and downloadable PDFs for individual component owner's manuals, answers are always just a click away. View the online manual at www.forestriverinc.com/ownersmanuals, or download our FREE app from the App Store or Google Play!

CUSTOMER SATISFACTION



www.Forest River Buy Local.com



Learn More

Scan this barcode using a QR Reader on your smart phone to learn more about Forest River.





PRE-DELIVERY INSPECTION FACILITY

20,000 square feet of quality assurance. The bare essentials for a premium product. This state-of-the-art facility gives immediate daily feedback to production for quality assurance in every unit built.

GVWR (Gross Vehicle Weight Rating) - is the maximum permissible weight of the unit when fully loaded. It includes all weights, inclusive of all fluids, cargo, optional equipment and accessories. For safety and product performance do NOT exceed the GVWR.

GAWR (Gross Axle Weight Rating) - is the maximum permissible weight, including cargo, fluids, optional equipment and accessories that can be safely supported by a combination of all axles.

UVW (Unloaded Vehicle Weight)* – is the typical weight of the unit as manufactured at the factory. It includes all weight at the unit's asket(s) and bongue or pin and LP Gas. The UVW does not include cargo, fresh probable water, additional optional equipment or dealer installed accessories.

CCC (Cargo Carrying Capacity)** - is the amount of weight available for fresh potable water, cargo, additional optional equipment and accessories. CCC is equal to GVWR minus UVW. Available CCC should accommodate fresh potable water (8.3 lbs. per gallon). Before filling the fresh water tank, empty the black and gray tanks to provide for more cargo capacity.

*Estimated Average based on standard build optional equipment.

**Estimated average based on standard build optional equipment.

Each Forest River RV is weighed at the manufacturing facility prior to shipping. A label identifying the unloaded vehicle weight of the actual unit and the cargo carrying capacity is applied to every Forest River RV prior to leaving our facilities. The load capacity of your unit is designated by weight, not by volume, so you cannot necessarily use all available space when loading your unit.

All information contained in this brochure is believed to be accurate at the time of publication. However, during the model year, it may be necessary to make revisions and Forest River, Inc., reserves the right to make all such changes without notice, including prices, colors, materials, equipment and specifications as well as the addition of new models and the discontinuance of models shown in this brochure. Therefore, please consult with your Forest River dealer and confirm the existence of any materials, design or specifications that are material to your purchase decision. @2016 Viking, a Division of Forest River, Inc., a Berkshire Hathaway company. All Rights Reserved. 9/17





Viking RV

580 West Burr Oak Street ■ P.O. Box 549 Centreville, MI 49032 ■ 269-467-6321

To learn more about Viking RV and our products and see how Viking is making camping easier, visit www.vikingrv.com.

Your Viking RV Dealer